



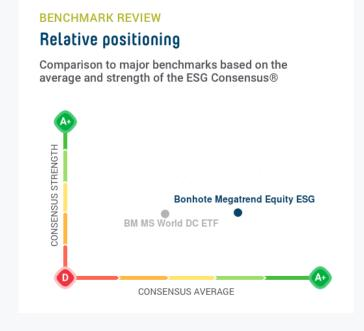
## **Bonhote Megatrend Equity ESG**

Holdings: 31.01.2025 Issued on: 14.02.2025

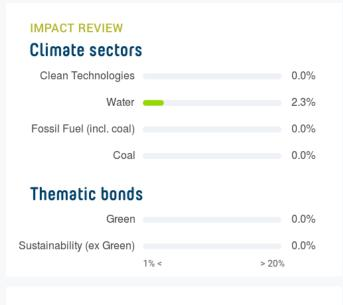
ESG REVIEW
Portfolio Coverage

Portfolio's asset covered % (ex cash)

# 



## **ETHICAL REVIEW Major Controversies** Sensitive sectors Breach to international norms Alcohol Business ethics Gambling Corruption GMO Environnement Nuclear Human rights Pornography Oppressive regime Tobacco Cluster bombs Weapon







Holdings: 31.01.2025

## **ESG REVIEW**

# Portfolio Coverage

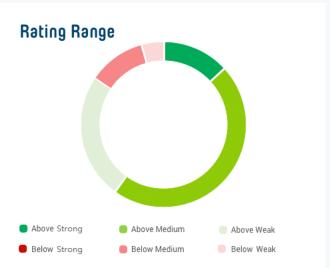
This section provides a detailed view about the portfolio coverage, the rating range and the number of ESG sources used for the evaluation

CLASSES	NB. POSITIONS	WEIGHT	POSITIONS COVERED	ESG COVERAG
Stocks	80	97.7%	80	97.7%
Corp. & Supra Bonds	0	0.0%	0	0.0%
Gov. Bonds or Equiv	0	0.0%	0	0.0%
Stand. Funds/RE	0	0.0%	0	0.0%
SRI & Impact Funds	0	0.0%	0	0.0%
Others	0	0.0%	0	0.0%
Cash		2.3%		
TOTAL	80	100.0%	80	97.7%



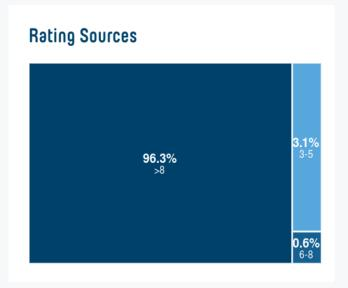
## **Rating Range**

ESG CONSENSUS	CONSENSUS STRENGTH	ISSUERS COVERED	WEIGHT
ABOVE	Strong	14	13.0%
	Medium	33	46.7%
	Weak	16	24.5%
TOTAL		63	84.3%
BELOW	Strong	0	0.0%
	Medium	11	11.3%
	Weak	6	4.4%
TOTAL		17	15.7%



# **Rating Sources**

NB OF SOURCES	CORP. ISSUERS	GOV. ISSUERS & FUNDS	WEIGHT
> 8	78	0	96.3%
6-8	1	0	0.6%
3-5	1	0	3.1%
< 3	0	0	0





Holdings: 31.01.2025

# Complementary Information

#### SUSTAINABILITY PORTFOLIO CHECK

The purpose of this Check is to provide the investor with an overall view of the sustainability level of its portfolio. Based on a unique methodology combining several ESG independent sources, the report offers a neutral, objective and independent perspective to qualify the portfolio's sustainability profile. All underlying holdings are assessed to evaluate the overall sustainability grade and to highlight the exposure to serious controversies, sensitive sectors and climate impact.

### **HOLDINGS DATE**

In the case of a global portfolio analysis involving multiple managers and/or funds, the holdings date displayed corresponds to the most recent data available within the global portfolio. Certain asset classes, managers, or funds may have older holdings, but none exceeding six months.

#### FINAL GRADE

The Final Sustainability Grade illustrates the overall environmental, social & governance (ESG) quality and impact of the issuers assessed. The following scale is applied: A+, A, A-, B+, B, B-, C+, C, C- and D.

#### **ESG CONSENSUS®**

The ESG consensus® is an assessment methodology offering easy comparison of any portfolio or fund. It guaranties a consistent approach and avoids any methodological bias. It is based on a multi-scan of several independent, complementary and recognized ESG sources. It covers a universe of more than 18'000 companies and over 200 countries. The assessment tool not only measure the level (The Consensus Average) of the ESG consensus but also its strength (The Consensus Strength).

## **DATA SOURCES**

For our analysis, we rely on the following data providers: Refinitiv, S&P Global Sustainable 1 and CSRHub.

#### **ANALYSIS COVERAGE**

The Final Sustainability Grade is only calculated for portfolios or funds with at least 50% of weighted underlyings assessed. The figure "NR" (Not Rated) will appear for a coverage ratio below this threshold.

## **MAJOR CONTROVERSIES**

Pictograms are activated in red if the aggregated exposure of the portfolio reach a defined threshold. For sensitive sectors this threshold is set at 1%. For international norms if the aggregated exposure of all breaches reach 1% every positive exposure will be illustrated in red. Cluster bombs have a special threshold at 0%.

#### **CLIMATE IMPACT**

This section measures the impact of the portfolio on climate change. This is done by aggregating all asset weights of positions with business exposed to fossil fuel (Negative impact) or exposed to clean technologies (Positive impact).

#### **DISCLAIMER**

This document, and in particular the Consensus Analysis contained herein, has been developed and elaborated by Conser ESG verifier SA ("Conser") and may only be used by the person or company to whom it has been handed out by Conser. It may not be copied, used by, distributed or made available to any other person or company. The purpose of this document and the Consensus Analysis contained herein is to represent a broad market consensus view on the sustainability and ethics of companies and investments analysed by Conser. The market consensus view is evaluated and the Consensus Analysis elaborated on the basis of a multitude of external sources and views, such as reports of non-governmental organisations, exclusion criteria of institutional funds, sustainability reports or information drawn from the media. Although the data processed for the elaboration of the Consensus Analysis has been gathered from sources which Conser considered reliable based on its best professional judgment, no representation or warranty, express or implied, is made as to the accuracy or completeness thereof. Conser does not claim that it has taken into account all sources and views available worldwide to elaborate its Consensus Analysis. Conser shall not be liable for any loss, whether direct or indirect, incurred as a result from the use, or action taken on the basis, of any of the evaluations or information provided through this document or the Consensus Analysis contained herein. The views directly or indirectly expressed through the Consensus Analysis do not represent the views of Conser on companies or investments but are the fruit of the application of Conser's Consensus Analysis methodology. This document and the Consensus Analysis contained herein do not constitute advice to offer or sell a financial instrument or proceed to an investment in a company.

